PLATINUM PERSPECTIVES

Will new car CO₂ continue to increase? Will diesel always be a drag on platinum sentiment?

In early 2018 we have observed a more balanced view on platinum; with supply downside risks becoming front of mind again. However, European diesel is still the biggest perceived negative for platinum. We believe that 1) rising CO₂ is likely to increase concern over declining diesel share; and that 2) downside risks around diesel are well understood and are unlikely to continue to be a negative for platinum's investment case ad infinitum.

Market assumption: CO₂ targets can be met by higher Electric Vehicle (EV) penetration, despite rapidly declining diesel share.

Our view: As we have highlighted¹, we don't believe that the increased penetration of EVs will be sufficient to meet Europe-wide fleet CO2 targets (95g CO₂/km by 2021), if diesel share continues to decline rapidly. This is contrary to common market and automaker expressed sentiment. However, data points are starting to accumulate which support our view.

This month, the UK's SMMT² highlighted that in 2017, new car CO_2 increased y/y in 2017, after 20 years of decline. At least part of the 2017 y/y increase is likely due to falling diesel share. As shown below; EV share is not growing by enough to offset higher CO₂ from petrol vehicles.

UK annual new car CO₂ (g/km), UK diesel share (%, rhs)





We believe that during 2018, it will become increasingly clear that European CO2 targets will be missed if rapid diesel market share decline continues. Nevertheless, this factor is likely not enough to stem the diesel share decline in isolation. For diesel share to flatten or improve, the following developments are likely needed; 1) automakers to clean up diesel vehicles (which is possible, often profitable and in many cases already done); 2) government (city and national) to base policy on on-theroad emissions rather than vehicle type and 3) consumers to gain clarity on the cost and environmental implications of any vehicle they buy.

Market assumption: The European diesel trend will continue to dominate platinum's investment case in the medium term.

Our view: We have previously outlined³ that WPIC's view on diesel's outlook differs from the market's. Either way, we believe the downside risks around diesel are well understood as of today. Intuitively, there is likely to be a scenario where the diesel risk is considered to be "priced in".



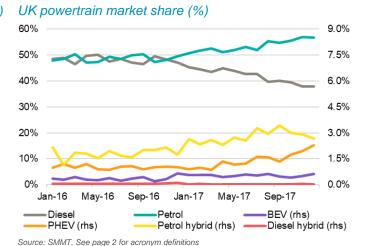
Trevor Raymond Director of Research +44 203 696 8772 traymond@platinuminvestment.com

Danielle Chigumira

Manager, Investment Research +44 203 696 8775 dchigumira@platinuminvestment.com

World Platinum Investment Council www.platinuminvestment.com 64 St James's Street London SW1A 1NF

January 2018



Platinum Perspectives – July 2017 - "Electric" Vehicles (EVs) – Not all created equal SMMT - Society of Motor Manufacturers & Traders (UK)

Platinum Perspectives - September 2017 - Will independent on-road testing arrest diesel's decline?

Platinum in six charts – January 2018



We believe there are many reasons supporting consideration of platinum as an investment asset:

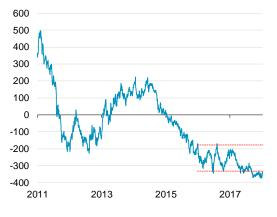
- Supply demand fundamentals are strong and ETF holdings are stable, despite price volatility
- Risks of supply declines are underestimated cost pressure and falling mining investment continue
- Downside risks to platinum automotive demand are overestimated
- Futures positioning follows sentiment with high correlation to price
- Platinum is undervalued against its past, its production cost, against gold and against palladium



Figure 1: ETF holdings stable despite price volatility;

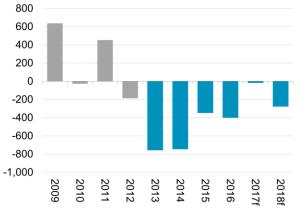
Source: Bloomberg, ETF providers, WPIC Research

Figure 2: Platinum discount to gold at an all-time high of c\$360/oz



Source: Bloomberg, WPIC research

Figure 3: Platinum supply demand balance (koz)




Source: Johnson Matthey (2009-12), SFA (Oxford) (2013-18)

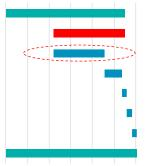
Figure 4: Automotive demand starting to be impacted by European diesel share falls plus usual Q3 weakness



Source: WPIC Platinum Quarterly Q3 2017, SFA (Oxford)

Figure 5: Diesel vehicles lost continue to be replaced by gasoline more than hybrid or battery vehicles

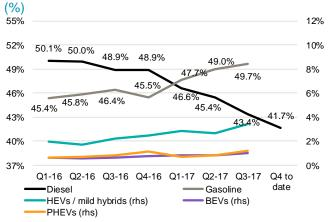




2.95 3.00 3.05 3.10 3.15 3.20 3.25 3.30 European* cars (m)

Source: LMC, ACEA, WPIC research

Figure 6: European* passenger powertrain market share



Source: LMC, ACEA, WPIC research

* Europe includes passenger vehicles in Austria, Belgium, Denmark, Finland, France, Germany, Greece, Ireland, Italy, Netherlands, Portugal, Spain, UK, Norway and Switzerland (based on the availability of both diesel market share data and Alternative Fuel Vehicle data). HEVs – Hybrid Electric Vehicles; BEVs – Battery Electric Vehicles; PHEVs – Plug-in Hybrid Electric Vehicles

IMPORTANT NOTICE AND DISCLAIMER: This publication is general and solely for educational purposes. The publisher, The World Platinum Investment Council, has been formed by the world's leading platinum producers to develop the market for platinum investment demand. Its mission is to stimulate investor demand for physical platinum through both actionable insights and targeted development: providing investors with the information to support informed decisions regarding platinum; working with financial institutions and market participants to develop products and channels that investors need.

This publication is not, and should not be construed to be, an offer to sell or a solicitation of an offer to buy any security. With this publication, the publisher does not intend to transmit any order for, arrange for, advise on, act as agent in relation to, or otherwise facilitate any transaction involving securities or commodities regardless of whether such are otherwise referenced in it. This publication is not intended to provide tax, legal, or investment advice and nothing in it should be construed as a recommendation to buy, sell, or hold any investment or security or to engage in any investment strategy or transaction. The publisher is not, and does not purport to be, a broker-dealer, a registered investment advisor, or otherwise registered under the laws of the United States or the United Kingdom, including under the Financial Services and Markets Act 2000 or Senior Managers and Certifications Regime or by the Financial Conduct Authority.

This publication is not, and should not be construed to be, personalized investment advice directed to or appropriate for any particular investor. Any investment should be made only after consulting a professional investment advisor. You are solely responsible for determining whether any investment, investment strategy, security or related transaction is appropriate for you based on your investment objectives, financial circumstances and risk tolerance. You should consult your business, legal, tax or accounting advisors regarding your specific business, legal or tax situation or circumstances.

The information on which this publication is based is believed to be reliable. Nevertheless, the publisher cannot guarantee the accuracy or completeness of the information. This publication contains forward-looking statements, including statements regarding expected continual growth of the industry. The publisher notes that statements contained in the publication that look forward in time, which include everything other than historical information, involve risks and uncertainties that may affect actual results. The logos, services marks and trademarks of the World Platinum Investment Council are owned exclusively by it. All other trademarks used in this publication are the property of their respective trademark holders. The publisher is not affiliated, connected, or associated with, and is not sponsored, approved, or originated by, the trademark holders unless otherwise stated. No claim is made by the publisher to any rights in any third-party trademarks

WPIC Research MiFID II Status

The World Platinum Investment Council (WPIC) has undertaken an internal and external review of its content and services for MiFID II. As a result WPIC highlights the following to the recipients of its research services, and their Compliance/Legal departments:

WPIC research content falls clearly within the Minor Non-Monetary Benefit Category, and can continue to be consumed by all asset managers free of charge. WPIC research can be freely shared across investment organisations.

1. WPIC does not conduct any financial instrument execution business. WPIC does not have any market making, sales trading, trading or share dealing activity. (No possible inducement).

2. WPIC content is disseminated widely and made available to all interested parties through a range of different channels, therefore qualifying as a "Minor Non-Monetary Benefit" under MiFID II (ESMA/FCA/AMF). WPIC research is made freely available through the WPIC website. WPIC does not have any permissioning requirements on research aggregation platforms.

3. WPIC does not, and will not seek, any payment from consumers of our research services. WPIC makes it clear to institutional investors that it does not seek payment from them for our freely available content.

More detailed information is available on the WPIC website: <u>http://www.platinuminvestment.com/investment-research/mifid-ii</u>